SOLANO COUNTY

Community Corrections Partnership Meeting Public Safety Local Plan Development Minutes May 8, 2013

Present: CCP Committee Members

Chris Hansen, Chief Probation Officer*

Tom Ferrara, Sheriff's /Coroner*

Patrick Duterte, *Director*, (H&SS)*

Don du Bain, District Attorney*

Lesli Caldwell, Public Defender*

Richard Word, Chief of Police, Vacaville, CA*

William Pendergast, Commissioner, Superior Court*

Lloyd Gieg, Genesis House

Andy Williamson, Substance Abuse Administrator, (H&SS)

Robert Bloom, Executive Director, Workforce Investment Board

Birgitta Corsello, County Administrator

*Executive Committee Member

Non-Member Participants

Donna Robinson, Probation

Stephan Betz, Health & Social Services

Ian Goldberg, County Administrator's Office

Dennis Bunting, County Counsel

Gary Faulkner, Sheriff's Office

Keith Bloomfield, Sheriff's Office

Mitch Mashburn, Sheriff's Office

Judge Wendy Getty, Superior Court

Judge Dan Healy, Superior Court

Brian Taylor, Superior Court

Ed Weed, Center for Intervention

Deborah Johnson, CDCR

Amy Potter, Probation

Shelley Freeman, Probation

Lisa Wamble, Probation

Melissa Johnson, Probation

Robert Schussel, Vallejo Resident

Dennis Yen, Vallejo Resident

Ken Weaver, Vallejo Police Department

Pastor Anthony Summers, Impact Church/Michael's Transportation

John Allen, Fighting Back Partnership

Cheryl Joseph, Workforce Investment Board

Dr. Tony Seabrooks, Local Orthopedic Surgeon

Chief Hansen welcomed members and requested introductions.

Robert Schussel (Vallejo resident) expressed concerns regarding the availability of hard copies of the Community Corrections Partnership (CCP) meeting materials for the public.

Dennis Bunting stated all CCP materials are posted on the Probation Department's website. In addition, information can also be sent electronically upon request. This is the most efficient way to distribute materials to the public which complies with the Brown Act.

Chief Hansen stated hard copies of CCP materials are available at the Probation Department to view. The Department will charge for copies.

Approval of Agenda

Modification to the Agenda – Section V, Item 5 will be heard as Item 2a and Item 2 will heard as Item 2b.

Don du Bain made a motion to approve the agenda. Motion seconded by Tom Ferrara. No opposition. Motion carried (6-0).

Public Comment:

Robert Schussel (Vallejo resident) suggested the Criminal Justice Researcher have access to the California Law Enforcement Telecommunications Systems (CLETS) in order to access detailed information requested by the public such as the Post Release Community Supervision (PRCS) offenders' criminal history.

Chief Hansen stated the Department does not have the present ability and is uncertain of the future ability to collect data on violent crimes. According to the staff supervising the PRCS population, it is estimated that 43% have convictions listed in California Penal Code Sections 667.5 (c) or 1192.7.

Dr. Tony Seabrooks (former Claybank inmate) will be forming a company with others to consult with Federal/State Prisons and County jails to improve conditions for inmates, to further develop their basic life skills in order to avoid the problems which brought them into prison, and to reduce recidivism rates.

Approval of Minutes

Leslie Caldwell made a motion to approve the minutes. Motion seconded by Patrick Duterte. No opposition. Motion carried (6-0).

Budget Report and Request:

Ian Goldberg presented an update on the 2011 Public Safety Realignment Budget for FY2013/14, which the CCP approved. See Exhibit A

The County Administrator's Office (CAO) made a motion to withdraw the requested funding of \$140,110 for the addition of a Limited Term Senior Management Analyst until next year. After some discussion, the CCP decided not to withdraw the request from the Public Safety Realignment Budget.

Ian reported the County Administrator's Office has evaluated the budget requests from the Departments for inclusion in the County's recommended budget for FY 13/14. The recommended budget should be completed in mid-May and is scheduled to go before the Board of Supervisors during Budget Hearings at the end of June.

Don du Bain made a motion to approve the Budget as requested including the Senior Management Analyst position in the CAO's Office. Motion seconded by Patrick Duterte. No opposition. Motion carried (6-0).

Public Comments Regarding the Budget Report:

Robert Schussel (Vallejo resident) directed comments to the County Administrator regarding the decision to fund a budget analyst instead of enhancing public safety in Vallejo with security cameras and additional police protection. Additionally, Dr. Schussel expressed concern as to why 1.5 million in funds for infrastructure improvements were being set aside, when there was no indication these improvements would cost that amount.

Data Report: (See Handouts - PowerPoint – Probation Department, Sheriff's Office Data Presentations May 8, 2013, and H&SS Mental Health/AB109 Referral & Placement Summary)

Melissa Johnson presented statistical information pertaining to the Post Release Community Supervision (PRCS) population as of March 13, 2013.

- Probation AB 109 Population: 391
 - o PRCS clients under supervision: 357
 - o 1170(h) clients under supervision: 34
- 19 PRCS required to report; 12 reported; 3 on outside agency hold
- 0 Grants expired; 1 Grant revoked; 7 Revoked since January 2013
- 3 Transferred out; 7 since January 2013
- 3 Transferred in; 37 since January 2013
- 9 Bench warrants ordered; 10 warrants cleared
- 13 Bench warrants for PRCS/FTA from CDCR (8 Outstanding for over 6 months)

Gary Faulkner provided statistical information pertaining to the jail population as a result of Public Safety Realignment as of April 4, 2013.

- Jail Population: 932
- Parolees (3056): 135 in custody represent 14.4% of jail population (Parole violators)
- 1170 (h) (N3's): 186 in custody represent 19.9% of jail population (Sentenced)
- PRCS Violators: 51which represent 5.4% of the jail population.
- Sheriff Enforcement Team (SET) Most Wanted 229; Apprehended 190

Tom Ferrara announced the Sheriff's Office has partnered with the U.S. Marshals Office. One Deputy Marshal and one full-time person from California Department of Corrections and Rehabilitation (CDCR) will be working with the Sheriff's Enforcement Team (SET) in order to expand search boundaries.

Stephan Betz presented statistical information on the new PRCS offenders as of April 26, 2013 referred for substance abuse and mental health services.

Substance Abuse Referrals: 11
 Substance Abuse Placements: 5
 Mental Health Referrals: 4
 Mental Health Placements: 2

Public Comments Regarding the Data Report:

Robert Schussel (Vallejo resident) questioned the overlap among people with mental health issues and drugs. When both are present, is the likelihood of success significantly lower?

Stephan Betz estimated out of 131 placements about 8 have mental health and substance abuse issues.

Robert Schussel (Vallejo resident) expressed concerns with slides 5 and 8 of the Probation's data presentation. He noted the slides needed additional information regarding the rural population. In addition, he expressed the committee as a whole should express interest in the collection of AB 109 offender data.

In addition, he questioned if an offender's money is going to victims for restitution and since there is an increase in the jail population, are inmates being paid for work?

Tom Ferrara stated the Solano County Jail has never paid inmates for work. There was a Bill (Assembly Bill 423) introduced to allow the Sheriff's Office to collect restitution; however, the Solano County Sheriff's Office does not have a process in place to collect restitution.

Pastor Summers (Vallejo resident) questioned how does H&SS receive mental health and substance abuse referrals and/or some clients picked up off the street?

Stephan Betz stated the majority of the referrals are from the Probation Department.

Judge Getty questioned the number of offenders getting a new conviction and keeping a probation grant as well. Also, in regards the slides from the Sheriff's Office related to the 60% of "others" pending trial, she noted it might be useful to gather data such as the length of a pending trial, how long the trial has been continued, how many are felonies/misdemeanors and why is it that offenders are pending trial for a specific time i.e., 1 year....18 months?

Tom Ferrara stated the Sheriff's Office will look into gathering as much data as possible on the inmates pending trial.

Chief Hansen stated part of the CCP Plan makes reference to Pre-Trial programming. A Pre-Trial committee is being formed.

Center for Positive Change (CPC) Update:

Shelley Freeman, Supervisor of the CPC stated the training series as outlined in the CPC Framework (T4C and R&RII) have been completed. In addition, T4C groups are currently being offered in the Fairfield and Vallejo Probation Offices. Tosca Wilson, Social Worker for the CPC, is helping PRCS clients access services for basic needs, and an Eligibility Worker will be providing services eight (8) hours a week. In addition, Janet Charles continues to conduct assessments for substance abuse treatment services.

Cheryl Joseph from the Workforce Investment Board (WIB) provided an update on the *Moving Forward Project*, which is providing employment workshops to PRCS clients. She is happy to report one client has been employed as a warehouse worker with a staffing agency.

CDCR Parole Update:

Deborah Johnson, North Bay District Administrator reported statistical information related to parole in Solano County.

Just a reminder: Information reported by Deborah has been received from the California Parole System. Anyone wishing to receive "official" data or other information relating to CDCR or realignment, log on to the websites listed below.

- www.law.stanford.edu/profile/joan-petersilia
- www.cdcr.ca.gov/Expert Panel Report (CDCR website)

As of July 1, 2013 parole violations will be turned over to the Counties. Parole continues to downsize. Solano County will downsize from two Parole Units into one within the next 12 months (date to be determined). Several Parole agents have been reassigned to the prisons in Contra Costa and San Mateo Counties.

- 678 Active Parolees in Solano County
- 75 Additional Parolees are Suspended or in Revoked Status
- Active Parolees by City: Fairfield 227 (33%); Suisun 49 (7%); Vallejo 290 (42%);
 Vacaville 81 (12%)

The CCP Meetings for June and July 2013 have been cancelled. The next scheduled CCP Meeting will be on Wednesday, August 14, 2013 from 2:00 pm. – 4:00 p.m. at the County Events Center, Conference Room A, 601 Texas Street, Fairfield.

Adjournment: The meeting adjourned at 4:00 p.m.









Community Corrections Partnership (CCP)

Probation Department, Sheriff's Office and Health & Social Services Data Presentation June 19, 2013





Probation Department Statistics

Melissa Johnson Criminal Justice Researcher

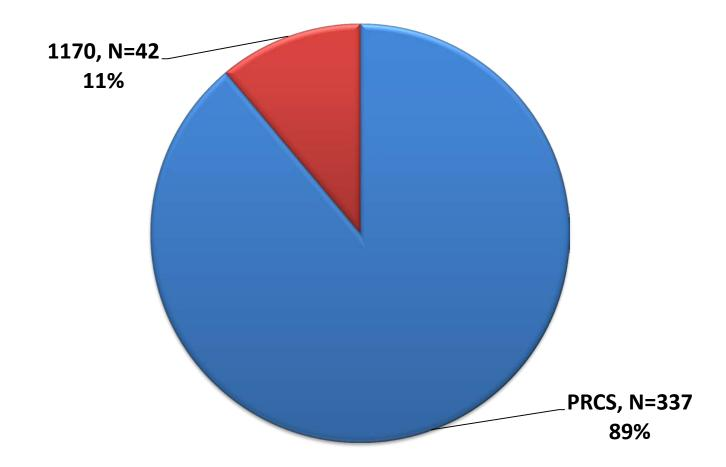


AB 109 Population Supervised by Probation as of May 31 2013

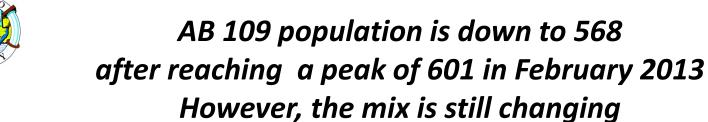


PRCS population is continuing to decrease, down an additional 9 from April.

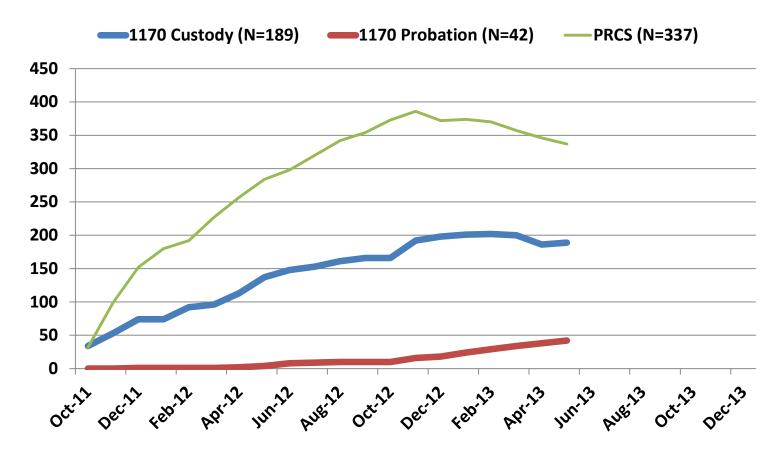
1170 is continuing to increase, up 4 from April











4th Year (full implementation) projections from CDCR: PRCS= 363, 1170 Probation =336

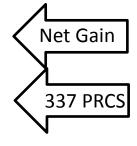


In 2013, 63 PRCS have reported and 78 have been discharged



	CY 2012	Apr-13	May-13
PRCS Required to Report	302	23	15
# failed to report	18%	26%	27%
- outside Agency Hold	24	1	1
- missed Appt/AWOL	31	5	3*
# actually reported	82%	74%	8%
# from CDCR	247	17	9
# transferred in			
- from County	58	1	3
- from Parole	0	0	1
	305	18	13

Of Active PRCS:	482	346	337
# grants revoked	4%	2	0
	20		
# grants expired	1%	0	0
# grunts expired	6		
# grants discharged	21%	15	15
# grunts discharged	63		
# grants ineligible	1%	1	1
# grunts mengible	3		
#transformed out	9%	3	2
# transferred out	42		
	134	21	18

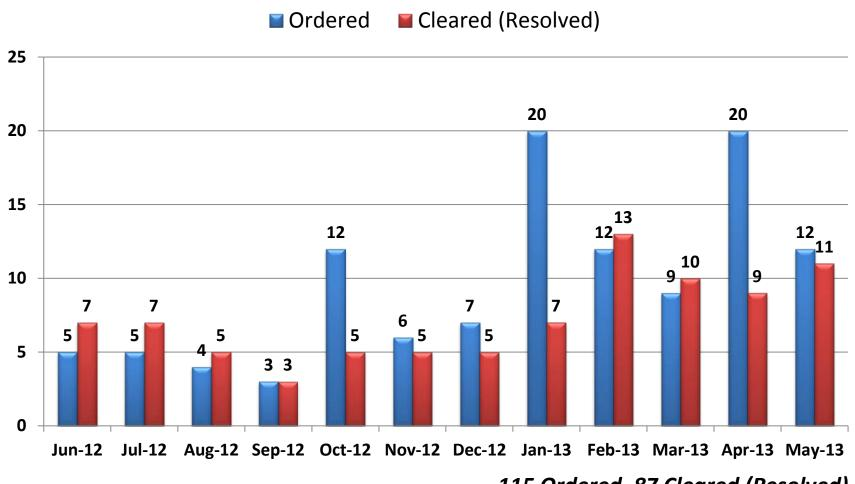






During the previous 12 months, the Bench Warrant clearance rate is 76%





115 Ordered, 87 Cleared (Resolved)

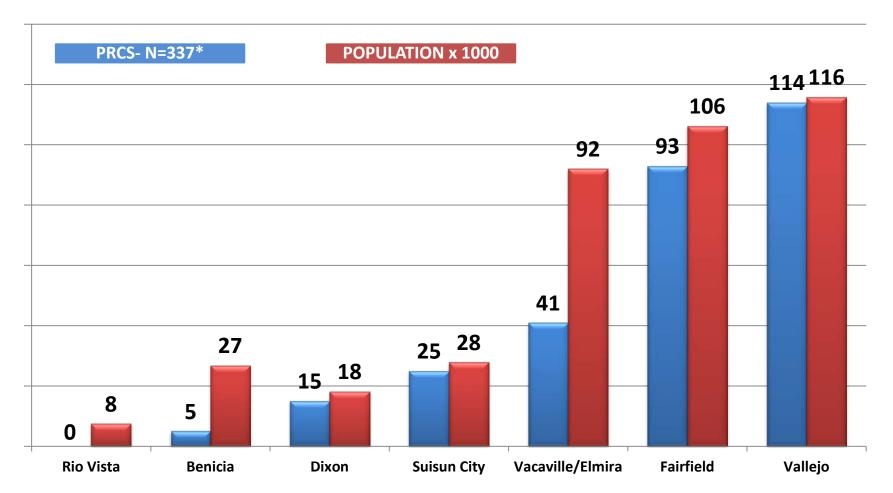
Of the 106 PRCS that were required to report during the previous 6 months, 8 were issued Bench Warrants for Failure to Appear





City of Residence for Supervised PRCS The cities with the highest concentrations of PRCS per population are Vallejo, Suisun City, Fairfield and Dixon



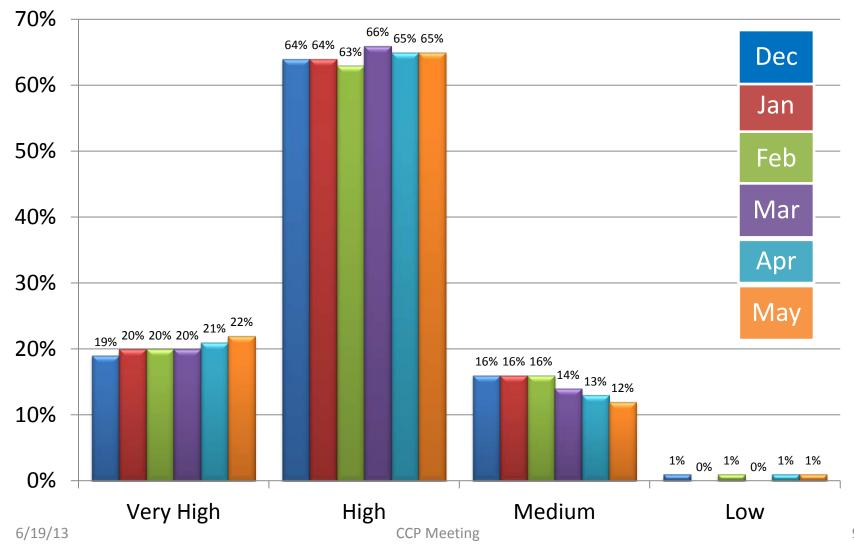


^{* 44} PRCS reside in unincorporated Solano, in residential treatment, transient, or pending transfer out of county



During the last 6 months, the Risk Level for Recidivism (as determined by LS/CMI tool) of Active Supervised PRCS has remained stable. Very High ranged between 19%-22%, High ranged between 63%-66%, Medium ranged between 12%-16% and Low between 0%-1%.



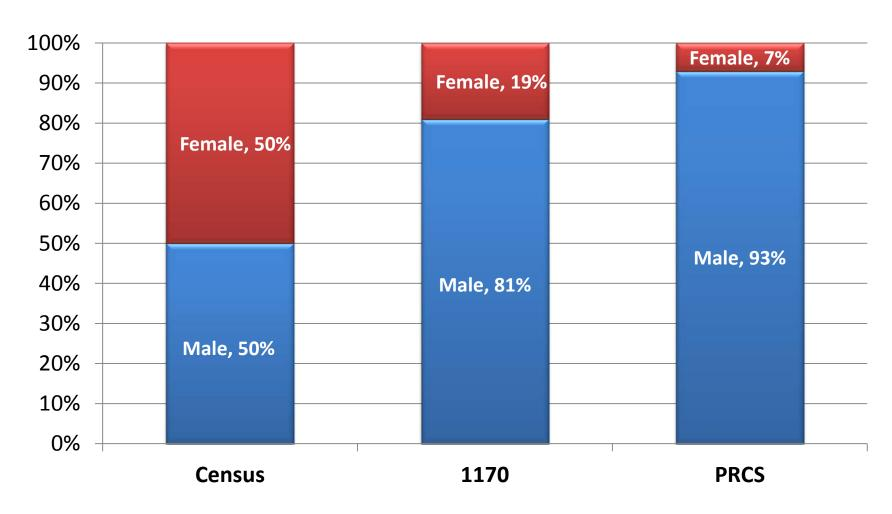




Males greatly outnumber females, although there are nearly 2/3 more females in the 1170 cohort



Gender differences between PRCS (N-337), 1170 (N=42), and Solano Census (N=413,344)

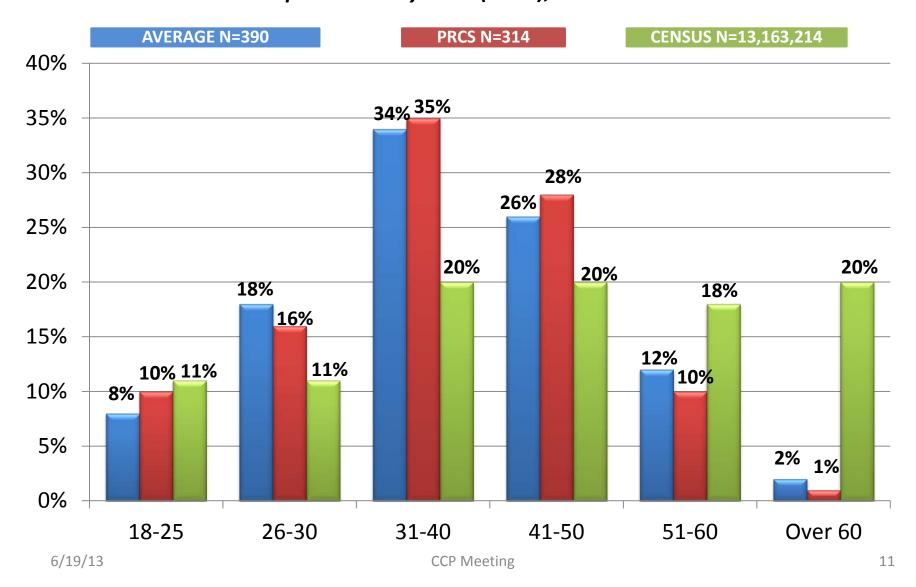




Half of the Male PRCS population is between ages 26-40



Male PRCS Age Profile (Average calculated from 10/2011-12/2012) compared to May 2013 (PRCS), and CA Census

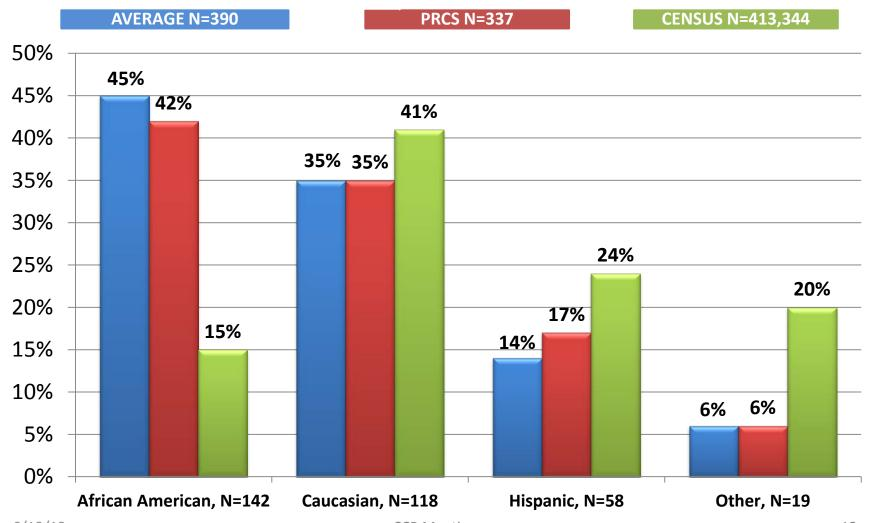




African American PRCS are over-represented, and Caucasian & Hispanic PRCS are under-represented



PRCS Ethnicity Profile (Average calculated from 10/2011-12/2012) compared to May 2013 (PRCS), and Solano Census







Sheriff's Office Statistics

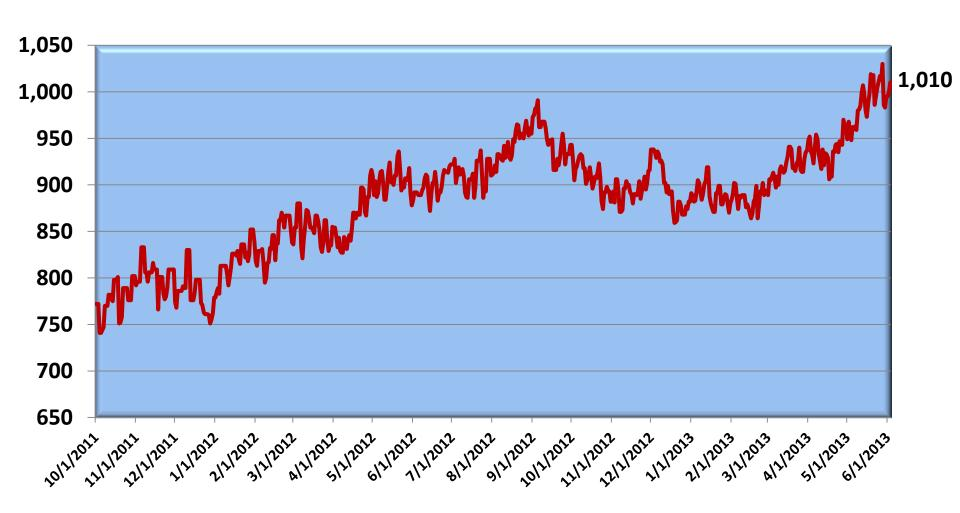
Gary Faulkner
Custody Division Captain



Jail Population Trend



October 1st, 2011 – June 3rd, 2013



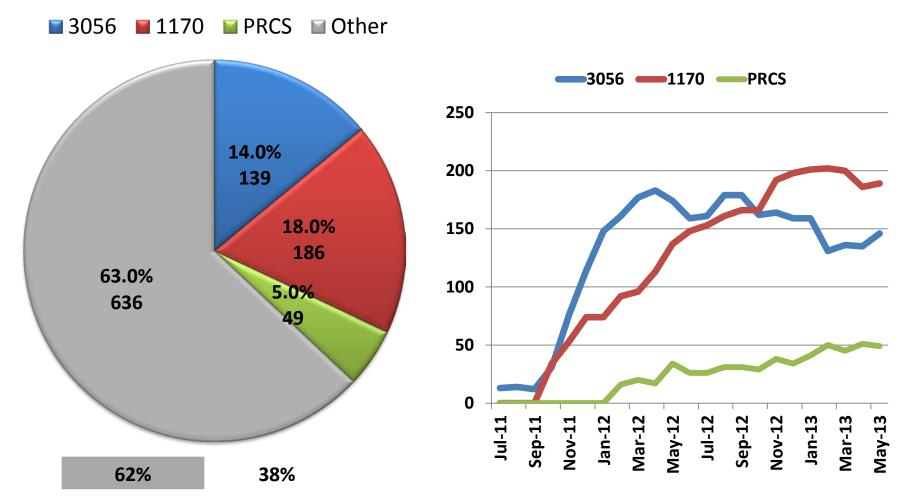


REALIGNMENT



Percentage of Jail Population & Population Trends

June 3rd, 2013





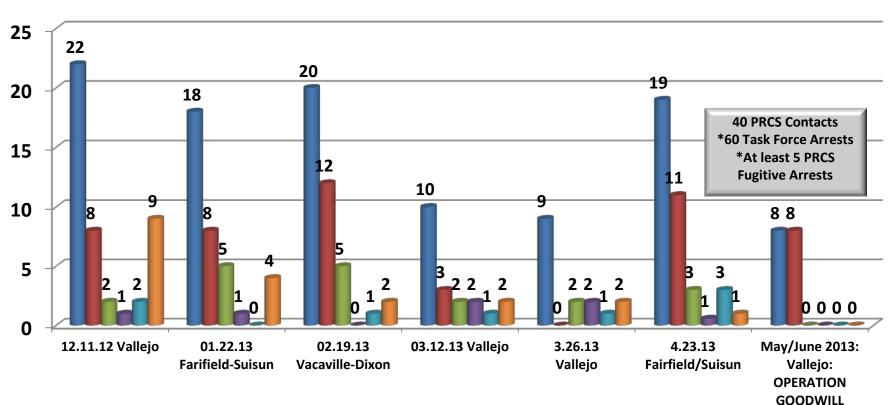
Sheriff Enforcement Team (SET)



Compliance Checks

(6 Month Snapshot)







Sheriff's Enforcement Team





- 270 Fugitives
- 230 Arrested
- 40 Actively Seeking





Health and Social Services

Stephan Betz
Asst. Director H&SS





Population: 337 PRCS

Substance Abuse (SA)

R = 267 Up from 238

79% of PRCS up from 67%

P =141 (53%)

Up from 131 (55%)

NP=126 (47%)

Up from 107 (45%)

42% up from 37%

37% up from 30%

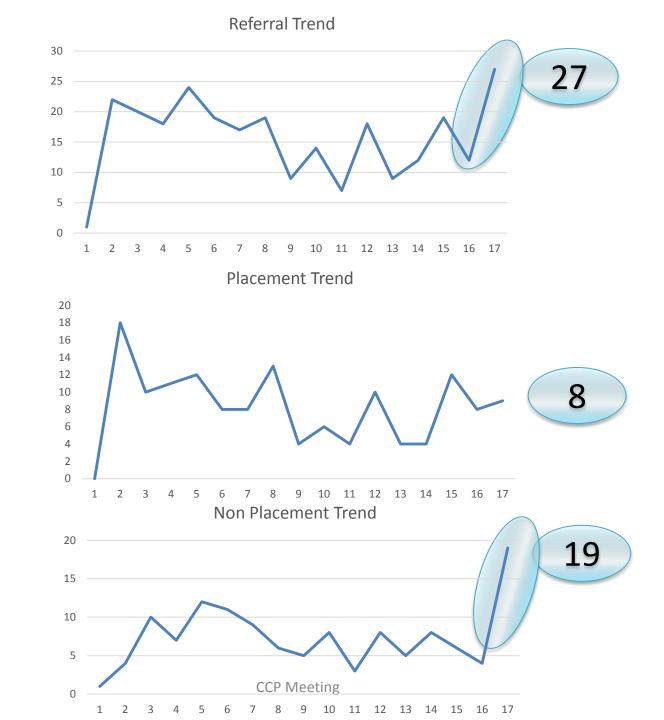
R=Referrals, P = Placements, NP = Non Placements

SA REFERRALS SUBSTANTIATED: AB 109	TOTAL	Ave	Standard Deviation
Probation	228	13.41	6.56
Self-referred	9	0.53	1.28
Mental Health	5	0.29	0.77
Public Defender / Conflict Defender	14	0.82	0.81
Court	3	0.18	0.39
CA Dept of Corr & Rehab Shelters	3 5	0.18 0.29	0.53 0.59
SHEILEIS	3	0.29	0.33
Total:	267		
		17	months

1/ months

SA PLACEMENTS: AB 109	TOTAL	Avg	Standard Deviation
ON TENOLIVILIA IOI TOS	101/12	/ \\ \\ \\ \\ \\ \\ \\ \\ \\ \\ \\ \\ \\	Devideron
Outpatient	105	6.18	3.92
Residential	20	1.18	1.13
Mental Health	7	0.41	0.87
CPC	9	3.00	2.00
Total:	141		

	2012	2012	2012	2012	2012	2012	2012	2012	2012	2012	2012	2012	2013	2013	2013	2013	2013	TOTAL
REFERRALS SUBSTANTIATED AB 109	Jan	Feb	Mar	Apr	May	Jun	Jul	Aug	Sep	Oct	Nov	Dec	Jan	Feb	Mar	Apr	May	
Probation	1	14	16	17	23	17	15	16	7	9	6	15	6 (9	18	12	27	228
Self-referred	0	5	2	1	0	0	0	0	1	0	0	0	0	0	0	0	0	9
Mental Health	0	1	0	0	0	0	0	3	0	1	0	0	0	0	0	0	0	5
Public Defender / Conflict Defender	0	2	1	0	1	1	1	0	0	2	0	2	1	2	1	0	0	14
Court	0	0	0	0	0	0	1	0	1	0	0	0	0	1	0	0	0	3
CA Dept of Corr & Rehab	0	0	0	0	0	1	0	0	0	2	0	0	0	0	0	0	0	3
Shelters	0	0	1	0	0	0	0	0	0	0	1	1	2	0	0	0	0	5
Total:	1	22	20	18	24	19	17	19	9	14	7	18	9	12	19	12	27	267
PLACEMENTS:																		
Outpatient	0	15	8	10	12	7	7	9	2	5	3	7	2	3	7	5	3	105
Residential	0	1	2	1	0	1	1	1	2	0	1	3	2	0	4	0	1	20
Mental Health	0	2	0	0	0	0	0	3	0	1	0	0	0	1	0	0	0	7
CPC 6/10/13	-														1	3	5	9
6/19/13 Total:	0	18	10	11	12	8	8	13	4	6	4	10	4	4	12	8	9	141



Τ

R

Ε

N

D

Α

Ν

Α

S

S

Referral Distribution By Ci	ties:	n = 337
Benicia		5
Vallejo		101
Fairfield		99
Suisun City		15
Rio Vista		2
Vacaville		32
Dixon		12
Transient		1
TOTAL 6/19/13	CCP Meeting	267





Population: 337 PRCS

Mental Health (MH)

R = 135 Up from 129

41% of PRCS up from 36%

P =105 (78%)
Up from 101 (78%)

NP=30 (22%)

Up from 28 (22%)

31% up from 28%

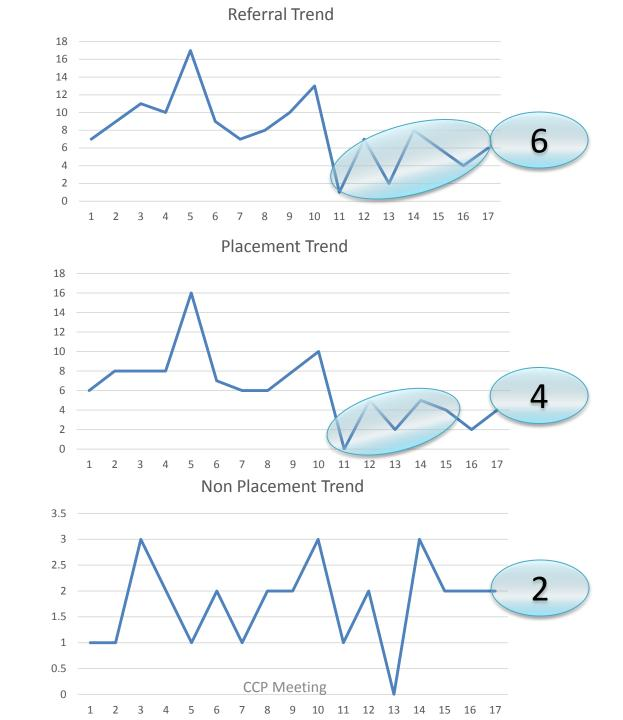
9% up from 8%

R=Referrals, P = Placements, NP = Non Placements

MH REFERRALS SUBSTANTIATED: AB 109	TOTAL	Ανσ	Standard Deviation
Probation	93	5.47	2.90
Self-referred / Access	12	0.71	1.16
Behavioral Health Assessment Team	0	0.00	0.00
Public Defender / Conflict Defender	19	1.12	0.93
Court	0	0.00	0.00
CA Dept of Corr & Rehab	9	0.53	0.87
Shelters	2	0.12	0.33
6/19/13 Total:	CCP Meeting 135		17 months

MH PLACEMENTS: AB 109		Avg	Standard Deviation
Outpatient (ICC)	67	3.94	2.95
Augmented Board & Care (ABC)	1	0.06	0.24
Institute for Mental Disease (IMD)*	1	0.06	0.24
Inpatient Hospital	1	0.06	0.24
5150 Evaluation	0	0.00	0.00
FACT	26	1.53	1.23
BHAT	9	0.53	1.01
Total:	105	6.18	3.63

	2042	2012	2042	2042	2042	2042	2042	2042	2042	2042	2012	2042	2042	2042	2042	2042	2012
	2012	2012	2012	2012	2012	2012	2012	2012	2012	2012	2012	2012	2013	2013	2013	2013	2013
REFERRALS																	
SUBSTANTIATED AB 109	Jan	Feb	Mar	Apr	Mav	Jun	Jul	Aug	Sep	Oct	Nov	Dec	Jan	Feb	Mar	Apr	May
Probation	3	5	6	4	12	5	5	6	9	10	0	6	2	5	6	3	6
Self-referred / Access	4	2	1	2	2	1	0	0	0	0	0	0	0	0	0	0	0
Behavioral Health Assessment Team	0	0	0	0	0	0	0	0	0	0	0	0	0	0	0	0	0
Public Defender / Conflict Defender	0	2	1	3	2	1	2	2	1	2	1	1	0	0	0	1	0
Court	0	0	0	0	0	0	0	0	0	0	0	0	0	0	0	0	0
CA Dept of Corr & Rehab	0	0	2	1	1	1	0	0	0	1	0	0	0	3	0	0	0
Shelters	0	0	1	0	0	1	0	0	0	0	0	0	0	0	0	0	0
Total:	7	9	11	10	17	9	7	8	10	13	1	7	2	8	6	4	6
PLACEMENTS:																	
Outpatient (ICC)	5	6	6	5	13	3	2	4	5	5	0	2	1	4	2	2	2
Augmented Board & Care (ABC)	0	0	0	0	0	0	0	0	0	1	0	0	0	0	0	0	0
Institute for Mental Disease (IMD)*	0	0	0	0	0	0	1	0	0	0	0	0	0	0	0	0	0
Inpatient Hospital	0	0	0	0	0	1	0	0	0	0	0	0	0	0	0	0	0
5150 Evaluation	0	0	0	0	0	0	0	0	0	0	0	0	0	0		0	0
FACT	1	2	2	3	2	0	0	2	2	4	0	3	0	1	2	0	2
внат	0	0	0	0	1	3	3	0	1	0	0	0	1	0	0	0	0
Total: 6/19/13	6	8	8	8	16	7	<u> </u>	6 leeting	8	10	0	5	2	5	4	228	4



Τ

R

Ε

Ν

D

Α

Ν

Α

S

S

Referral Distribution By Cities: Benicia 4 55 Vallejo 48 Fairfield **Suisun City** Rio Vista Vacaville Dixon 3 **16 Transient** TOTAL: Meeting **135**





Questions?

Stephan Betz
Asst. Director H&SS

Acronyms

- **3056 PC** State Prisoner on Parole (Parolee)
- 1170h PC Non-Violent, Non-Serious, Non-Sexual (N3) Felony Offender
- **LS/CMI** Level of Service / Case Management Inventory: An assessment tool that measures risk for recidivism, and presenting risk and need factors of adult offenders. The LS/CMI is also a case management tool, used to aid professionals in the treatment planning and management of offenders in justice, forensic, correctional, prevention and related agencies.
- **PRCS** Post Release Community Supervision